Product data sheet



Brand: Van Marcke

Type: Du'eau 2.0

Sanitary appliance: Concealed flushing cistern with 2 float valves (for rainwater & potable

water) and control plate

Article number: 080250

EAN code: 5400220802500

APPLICATION

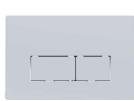
Concealed flushing cistern Du'eau 2.0 enable quick and simple installation, suitable for different bathroom ambience and flexible when speaking about installation methods.

FEATURES

- ✓ Perfectly insulated flushing cistern with silent filling valve,
- ✓ Equipped with dual flushing technique, thus contributing to a more responsible use of potable water,
- ✓ Flushing cistern is made of high quality PE material,
- ✓ Moister free, insulated against condensation,
- ✓ Dual flushing,
- ✓ Complete installation and fixation material.

PROPERTIES - TECHNICAL DATA

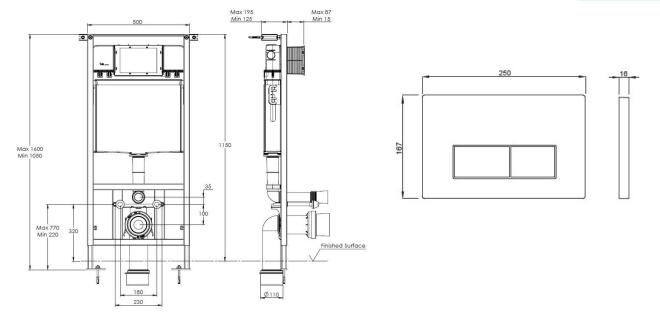
- ✓ Standard: Belaqua approved
- ✓ Dimension: 500x125x1150 mm (width x depth x height).
- ✓ Weight:
- ✓ Installation method:
 - Installation in prefabricated walls
 - Pre-wall installation in dry walls
 - Universal installation into solid walls
- ✓ Frontal installed flushing plate with two control buttons,
- ✓ Dual flushing, presetting on 3/6 liter,
- ✓ Adjustable flush volume (small & large flush). The amount of rinsing water depends on the used control button:
 - The small control button, water volume of 3 or 4.5 liters (small flush).
 - The larger control button, water volume of 6 or 9 liters (large flush),
- ✓ To prevent condensation, the cistern is equipped with outside insulating layer made in one piece and covering the entire periphery of the cistern,
- ✓ Supporting, preassembled, black powder coated WC element, square profile 40x30 mm with preassembled concealed cistern, complete with angle valve and preassembled water connection top center,
- ✓ Pre-assembled wall brackets and adjustable supporting feet's (range 0-200 mm),
- ✓ Depth adjustable drain elbow (+/- 20 mm),
- ✓ The cistern is provided with two silent fill valves:
 - Fill valve with the red float and with a pictogram label "no-potable water" for connection to the rainwater storage tank (A),
 - Fill valve with the blue float for connection to the city water system, drinking water (B),
- ✓ Product contains:
 - Concealed flushing cistern, complete installation and fixing materials,
 - Water connection 1/2", PEHD drain elbow 90 mm with seal, PEHD adapter 90 / 110 mm with seal
 - Mechanical control flushing plate, white color, dimension 247x10x160 mm.

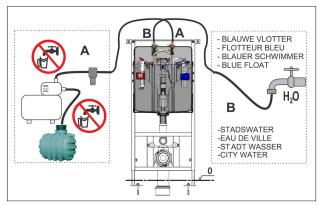


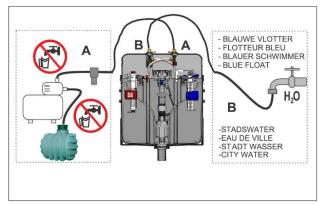


Product data sheet









PACKAGING INFORMATION

√ Qty - Master carton box: 1 pcs

✓ Qty - Pallet: 20 pcs